

Construction Specifications

Function	Momentary, Push-Push	
Contact Arrangement	PVA1: 2 make contacts (DPST) PVA2: 2 change over contacts (DPDT)	
Switching Mode	Non-shorting	
Terminals	PC Pins ¹	

Mechanical Specifications

Total Travel / Latching Travel	OA: 2.4 mm EE: 2.4 / 1.5 mm
Electrical Travel	0.8 mm (1.1 for PVA2 OA H5)
Operating Force	1.2N; 1.7N; 3.5N

Process

Wave soldering, compatible with lead free soldering profile Hand soldering, 350°C for 3 seconds

Notes:

Specifications listed above are for switches with standard options. For information on specific and custom switches, please contact technical support.

Description

PVA Short Stroke keyswitches have a compact design, making them the perfect switch for control panels, industrial use and automotive applications such as air conditioning or lighting. Adapted for medium power applications, the PVA is designed with a short stroke to latch and comes in a wide variety of actuator heights to make sure it can fit the specific needs of your product.

Features & Benefits

- Compact design
- Short stroke to latch

 Wide variety of actuator heights

Applications

- Automotive (air conditioning, lighting)
- Adapted for medium power applications
- RoHS compliant and compatible
- IndustrialControl panel

Electrical Specifications

Switching Power Max.	3 W DC
Switching Voltage Max.	32 V DC
Switching Current Max.	100 mA DC
Dielectric Strength (50 Hz / 1 min.)	1000 V between open contacts, PVA2: 750 V
Operating Life	OA (momentary): $\geq 1 \times 10^5$ operations EE (push-push): $\geq 1 \times 10^5$ operations
Contact Resistance	Initial $\leq 100 \text{ m}\Omega\Omega$
Insulation Resistance	$\geq 10^{10} \Omega$
Bounce Time	≤ 3 ms

Environmental Specifications

-40°C to 85°C.2

Operating Temperature

Notes:

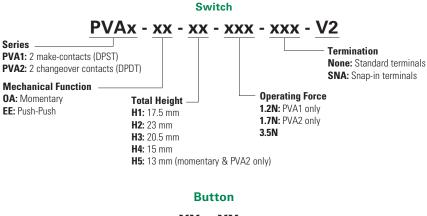
"Snap-in" contacts on request, Version SNA with pins bent inside (standard)
With button +70°C

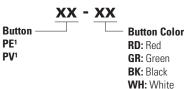




Ordering Number

Our easy build-a-switch concept allows you to mix and match options to create the switch you need. To order, select desired option from each category and place it in the appropriate box. Some of the configurations may not be available or could require some development.

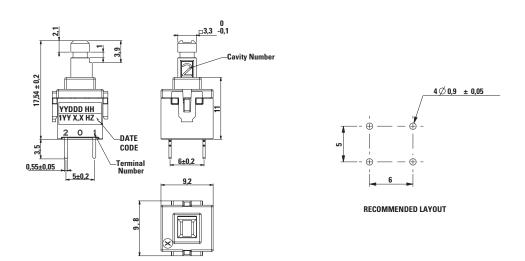




Notes:

Buttons must be ordered separately. Shipped in bulk. **1.** Compatible with H1 and H3 actuator models only.

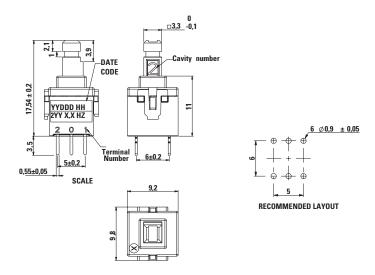
> Series PVA1 (DPST)



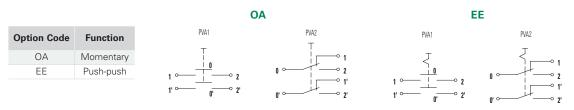


Littelfuse CeK Switches

PVA2 (DPDT) Dimensions in Inches



Mechanical Function



Total Height

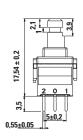
H1 17.5 mm

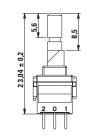
H2 23 mm

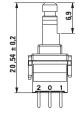
H3 20.5 mm

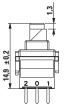
H4 15 mm

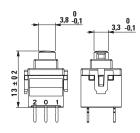
H5 13 mm (momentary only)











PVA Series Short Stroke Key Switches

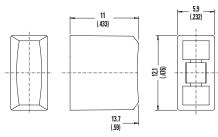


Operating Force

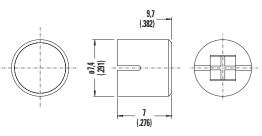
1.2N PVA1 only**1.7N** PVA2 only**3.5N** PVA1 & PVA2

Buttons		
Option Code	Color	
RD	Red	
GY	Gray	
ВК	Black	
WH	White	





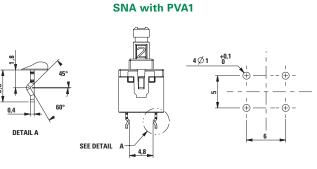




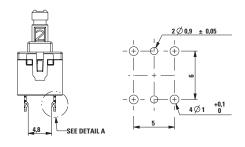
Note:

Buttons must be ordered seperately. Shipped in bulk.

Termination



SNA with PVA2



Disclaimer Notice - Information furnished is believed to be accurate and reliable. However, users should independently evaluate the suitability of and test each product selected for their own applications. Littelfuse products are not designed for, and may not be used in, all applications. Read complete Disclaimer Notice at http://www.littelfuse.com/disclaimer-electronics.

